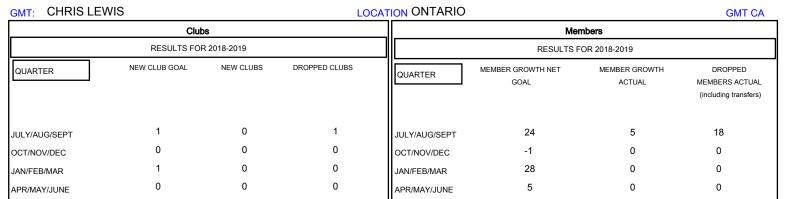
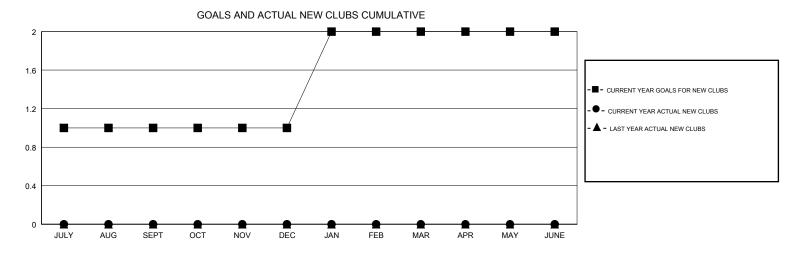


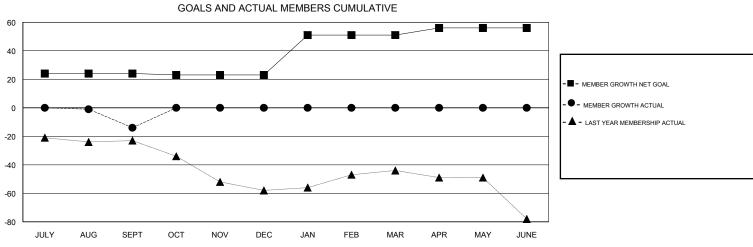
MONTHLY MEMBERSHIP PROGRESS REPORT

District A 1

Results as of: 09/30/2018







DROPPED CLUBS: 1 DROPPED MEMBERS		4 CLUBS OF 41 ADDED 1 OR MORE NEW MEMBERS	GENDER DISTRIBUTION MALE 938 (78.89%) FEMALE 251 (21.11%) Women Percentage Fiscal Year Goal: 2%	
DECEASED	5	CLICK HERE FOR CUMULATIVE MEMBERSHIP DATA	TOTAL FAMILY UNIT MEMBERS 1	97
CLUB CANCELLED (0		FAMILY MEMBERS PAYING HALF 9	99
OTHER 13	3		DUES	99
TOTAL 18	8			